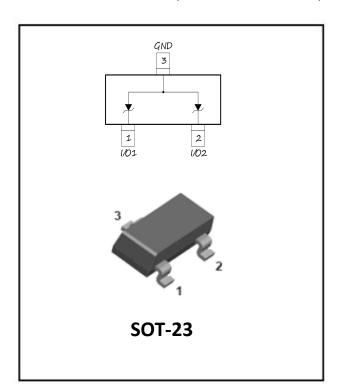




2-Line, Uni-directional, Transient Voltage Suppressor



Features


- Stand-off voltage:38V
- Transient protection for each line according to IEC61000-4-2(ESD): ±30kV (contact) IEC61000-4-5(surge): 0.74A (10/1000µs)
- Low leakage current:
- Ultra low clamping voltage
- RoHS Compliant

Applications

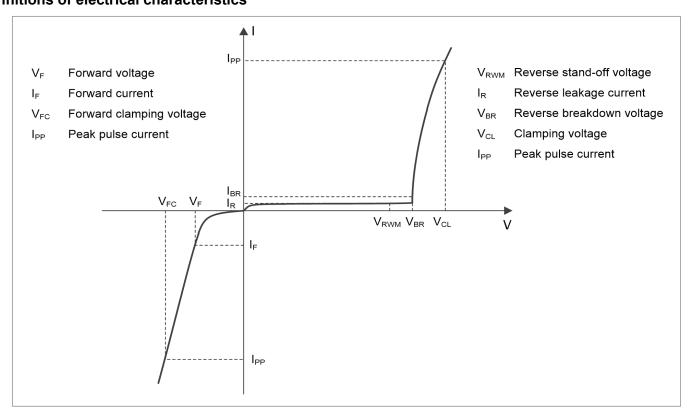
- Cellular Handsets and Accessories
- Notebooks and Handhelds
- Portable Instrumentation
- Set Top Box
- Industrial Controls
- Server and Desktop PC

Mechanical Data

- Package: SOT-23
- Lead Finish: Matte Tin
- Case Material: "Green" Molding Compound
- Moisture Sensitivity: Level 1 per J-STD-020
- Marking Information: See Below



■Definitions of electrical characteristics





MMBZ47VC

■Maximum Ratings

| PARAMETER | SYMBOL | LIMITS | UNIT | |
|---|------------------|---------|------|--|
| Peak pulse power (tp = 10/1000μs) | P _{pk} | 39.96 | W | |
| Peak pulse current (tp = 10/1000µs) | Ірр | 0.74 | А | |
| ESD according to IEC61000-4-2 air discharge | \/ | ±30 | 107 | |
| ESD according to IEC61000-4-2 contact discharge | V _{ESD} | ±30 | KV | |
| Junction temperature | TJ | -55~150 | °C | |
| Storage temperature | T _{STG} | -55~150 | °C | |

■Electrical Characteristics (T_a=25°C Unless otherwise specified)

| ==: | | | | | | |
|---------------------------------|------------------|------|---------------------------------------|-------|-----|-------|
| PARAMETER | Symbol | UNIT | Conditions | Min | Тур | Max |
| Reverse maximum working voltage | V _{RWM} | V | | | | 38 |
| Reverse leakage current | I _R | nA | V _{RWM} = 38V | | | 50 |
| Reverse breakdown voltage | V_{BR} | V | I _{BR} = 1mA | 44.65 | | 49.35 |
| Clamping voltage ²⁾ | V _{CL} | V | $I_{PP} = 0.74A, t_p = 10/1000 \mu s$ | | | 54 |
| Junction Capacitance | Cl | pF | VR=0V,f=1MHz | | 36 | |

Notes:

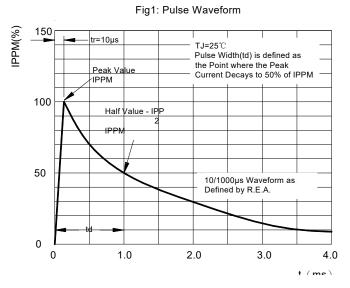
- (1). TLP parameter: Z_0 = 50Ω , t_p = 100ns, t_r = 2ns, averaging window from 60ns to 80ns. R_{DYN} is calculated from 4A to 16A.
- (2). Non-repetitive current pulse, according to IEC61000-4-5.

■Ordering Information (Example)

| PREFERED P/N | PACKING CODE | UNIT WEIGHT(mg) | MINIMUM PACKAGE(pcs) | INNER BOX QUANTITY(pcs) | OUTER CARTON QUANTITY(pcs) | DELIVERY MODE |
|--------------|-----------------|-----------------|-------------------------|----------------------------|----------------------------|---------------|
| MMBZ47VC | F2 | Approximate 10 | 3000 | 30000 | 120000 | 7" reel |



■ Characteristics (Typical)



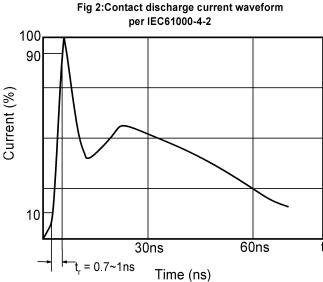
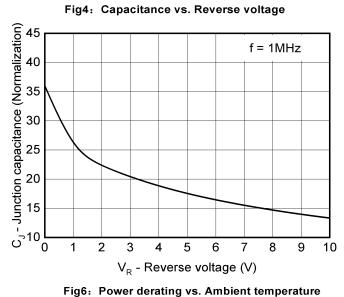
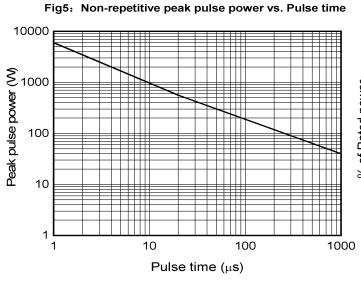
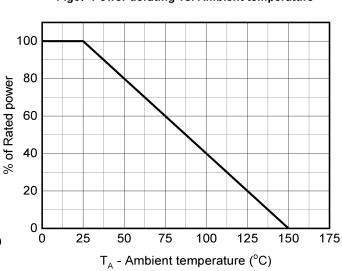


Fig3: Clamping voltage vs. Peak pulse current 56 Pulse waveform: $t_p = 10/1000 \mu s$ V_c - Clamping voltage (V) 55 54 53 52 51 50 **└** 0.30 0.50 0.35 0.40 0.45 0.55 0.60 I_{PP} - Peak pulse current (A)





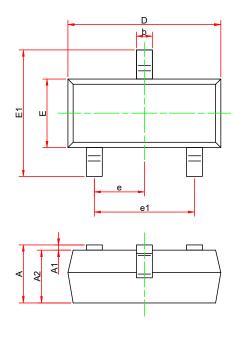


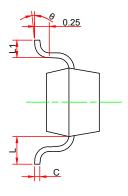
3/5





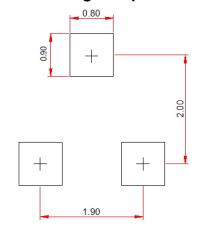
■ Outline Dimensions





| Cumbal | Dimensions in millimeters | | | | |
|--------|---------------------------|------|-------|--|--|
| Symbol | Min. | Тур. | Max. | | |
| Α | 0.900 | - | 1.150 | | |
| A1 | 0.000 | - | 0.100 | | |
| A2 | 0.900 | - | 1.050 | | |
| b | 0.300 - | | 0.500 | | |
| С | 0.100 | - | 0.200 | | |
| D | 2.800 | - | 3.000 | | |
| E | 1.200 | - | 1.400 | | |
| E1 | 2.250 | - | 2.550 | | |
| е | 0.950TYP | | | | |
| e1 | 1.800 | - | 2.000 | | |
| L | 0.550REF | | | | |
| L1 | 0.300 | - | 0.500 | | |
| θ | 0° | - | 8° | | |

■ Soldering Footprint



Notes:

This recommended land pattern is for reference purposes only. Please consult your manufacturing group to ensure your PCB design guidelines are met.



MMBZ47VC

Disclaimer

The information presented in this document is for reference only. Yangzhou Yangjie Electronic Technology Co., Ltd. reserves the right to make changes without notice for the specification of the products displayed herein to improve reliability, function or design or otherwise.

The product listed herein is designed to be used with ordinary electronic equipment or devices, and not designed to be used with equipment or devices which require high level of reliability and the malfunction of with would directly endanger human life (such as medical instruments, transportation equipment, aerospace machinery, nuclear-reactor controllers, fuel controllers and other safety devices), Yangjie or anyone on its behalf, assumes no responsibility or liability for any damages resulting from such improper use of sale.

This publication supersedes & replaces all information previously supplied. For additional information, please visit our website http:// www.21yangjie.com, or consult your nearest Yangjie's sales office for further assistance.